





A3 Monochrome Multifunction Printer



FUJIFILM Business Innovation Corp.

# **New Times, New Apeos**

The new "Apeos" offers advanced features with high security level and easy operability to help business diversify with times. "Apeos" devices are able to connect smoothly with a variety of solutions and services to realise an all new agile remote workstyle of working anytime, anywhere.



Equipped with easy-to-use interface and strong security features to create seamless remote work culture

## Apeos 5570 / 4570

Copy/Print	Scan	Fax	Printing Resolution	Control Panel
5570 55 ppm <sup>*1</sup> 4570 45 ppm <sup>*1</sup>	Colour/Monochrome 160ppm <sup>*2</sup>	Super G3 FAX	1200 × 2400 dpi	10.1 inches

●Cloud enabled ●Mobile enabled ●Scan business cards ●Security ●LED reminder to collect printed document / originals ●Multi-feed detection \*1: A4 LEF. \*2: When both sides of a sheet are scanned through a single pass using the Duplex Automatic Document Feeder.

# High performance for greater work efficiency

## Minimise wait time for greater productivity

- First copy output time in 3.6<sup>\*1</sup> seconds
- Machine warm time and recovery time in less than 30 seconds<sup>\*2</sup> and 11 seconds respectively
- Smart WelcomEyes detects a user and automatically "wakes" the machine up from sleep mode
- \*1 · A4 | FF \*2: Embedded Plug-ins / Custom Services: When enabled.

## Reduce unintentional information security risk with sensory alerts

- Reminds user of uncollected original or printed document on the trays
- Prevents uncollected documents left on the Center Tray or Feeder
- Center Tray light further notifies when a fax is received on the Side Tray
- Sound notification for originals left on the document glass

## Effortless operations with retractable tray mechanism

- One soft push for closing
- Retracts softly and gently
- Drawing out is effortless

## Quick information extraction for high volume workflows

- Up to 160 ppm\* can be read at high speed in Scan
- One pass DADF will not damage the original document
- Equipped with multifeed detection • Up to 130 sheets can be loaded
- \* 1 pass, 2 sided scanning, 200 dpi to folder.

## Quick operations with direct DADF scanning for custom size documents

- Supports minimum size of 49 mm(W) x 85 mm(L) \*
- Instantly scan without manual entry of each original size
- Automatically converts custom-size originals to standard size
- Multiple sheets of original can loaded and scanned together
- Business card size scanning Automatically scans small originals as-is to a standard size Receipt \$0000.00 Receipt \$0000.00nvoice 90000.0 B5 Siz A4 Size

\* Applicable for paper weight 38-209 gsm

## Various finishing options are available according to your needs

Supports single and double Staple-free Stapling<sup>\*1</sup>





\*1: Applicable models: Finisher-B5, and Finisher-C5 with Booklet Maker \*2: Finisher with Punch Unit is available.

\*3: Optional

\*4: Booklet Maker is required. When specifying Saddle Staple or Single Fold with Finisher

booklets

- B5, paper is not folded but creased \*5: Folder Unit is required.

\*6: 80 gsm or less

## Various options are available according to your needs

size

4 Tray configuration



Paper capacity of up to 2170 sheets with separate output trays

## Tandem Tray configuration

etc



Paper capacity of up to 3200 sheets

## **High Capacity Feeder**

- Maximum paper capacity of 6140 sheets\* \* Standard + Tandem Tray Module + High Capacity Feeder B2.





Saddle Staple Single Fold

Z Fold Half Sheet \*5

Tri-fold\*

High Capacity Feeder B2

 High Capacity Feeder B1 can feed 2000 sheets High Capacity Feeder B2 can feed 2940 sheets



# Quick and simple operability

## Simple layout with easy navigation

#### Black and gray tone UI gives better contrast for easy recognition.

- Icons are evenly spread for easy recognition
- Consistent operation steps of each function for easy recall
- Home screen personalisation for ease of access to commonly used functions
- Pin regular settings for registering frequent or repeated jobs
- Clear visible light notifications for completed or error jobs
- Subtle sound notification for alert and attention

## Smartphone becomes a "portable operation panel"

## Seamless connectivity with mobile devices for Copy, Fax, Print, Scan<sup>\*2</sup> jobs using the Print Utility<sup>\*1</sup> application.

- Mobile device can be used as an alternative UI for operations control to minimise common touch points
- Frequent settings can be saved as "Favourites"
- Directly send fax or email with the addresses stored in the smartphone
- Minimise printer touch points for hygiene reasons
- Quickly establish direct Wi-Fi connection by scanning the QR code on the user panel

Note: Connect to machine via wireless environment or Wi-Fi direct connection.

\*1: It can be downloaded free of charge from Google Play™ or App Store.

\*2: E-mail, Scan to Folder.

## Flexibility in office layout

#### Supports wireless LAN environment<sup>\*1</sup>.

- Supports free addressing in the office with Wi-Fi support
- Up to five Wi-Fi Direct multifunction devices can be connected at the
- same time
  Supports direct mobile printing<sup>\*2</sup>
- Print Utility, AirPrint, and Mopria® Print Service are supported
- \*1: Optional.
- \*2: When connecting to Wi-Fi Direct.

# Print out from any multifunction device within the office

With Server-less On-Demand Print\*, you have the flexibility to print and collect the print outs from any of the connected multifunction devices.

- Improves productivity by printing from another available multifunction device when the current device is in use
- Up to 100 units can be linked
- Specific job settings can be revised at the device level to save time (1 sided to 2 sided, adding staple, all monochrome)
- \* Optional.

# Simple device management with Server-less Authentication

Server-less Authentication\* enables user information to be synchronised among multifunction devices in the same group and allows administrators to reduce their workloads.

- Simply tap your card to link the user ID with the multifunction device
- The ID information is automatically shared with the other multifunction devices in the same network
- Authentication can be performed with any devices in the office
- \* Optional.





## Simple scanning to yourself

With ScanAuto, you can easily send scanned data with a touch of a button.

- Automatically adjusts the orientation or 1-sided/2-sided of the original document
- Automatically sets user mail address as the destination by using user authentication function

## Multiple destination scanning

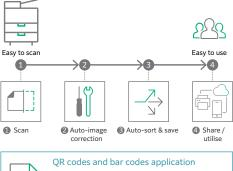
Multiple destination scan enables concurrent multi destinations, scan to PC folders, e-mail, and URL.

 Business continuity planning can be established by saving a copy of each scan on PC or Server (URL)

# Digitisation of paper documents for effortless document management

With Scan Delivery\*, you can automatically process and store scanned images by simply pressing the preset button for each workflow or document type.

- Automate to set file format, file name, OCR\*, etc.
- Automatically stores scanned and processed documents in the appropriate destination
- Specify particular words or characters in a document as the folder or file name
- Ø and other frequently mis-recognised characters can be read correctly
   \* Optional.
- optional r



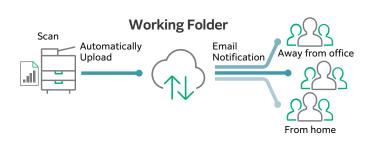
Where QR code or bar code is available on the headsheet or content body of the original document for scanning, Scan Delivery will recognise and process the information accordingly.

# Streamline operations for remote work style

## Share information anytime, anywhere

With Working Folder\* and internet access, documents can be viewed regardless of time and location.

- Can be linked smoothly with multifunction devices, DocuWorks, and mobile devices
- Documents in Working Folder can be printed from the control panel Scanned documents will be assigned a file name and stored in Working Folder. An email notification will be sent to relevant users



\* Cloud services provided by FUJIFILM Business Innovation. A separate contract is required.

## Easy and secure output even when you are working remotely

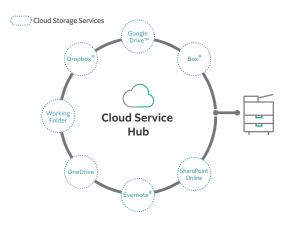
#### With Cloud On-Demand Print\*, you can register documents from a PC or mobile device to the cloud server and print them from the designated multifunction device.

- Can be operated securely using a User ID and password
- Fear of loss or stolen data is minimised
- No dedicated driver is required
- \* Cloud services provided by FUJIFILM Business Innovation. A separate contract is required

## Centralised cloud integration

Cloud Service Hub\* allows single sign-on to multiple cloud storage services.

- Specific storage location can be assigned for scanned documents directly from the multifunction device
- Searching documents from multiple cloud services is supported
- Full-text search on scanned documents can be performed with OCR



\* Cloud services provided by FUJIFILM Business Innovation. A separate contract is required

## Towards a sustainable society

FUJIFILM Group strive for developing a sustainable society by means of environment friendly products with less power consumption and CO2 emissions.

- Reducing energy consumption
  - -Less energy & noise with high resolution printing on LED printhead -Low temperature fusing & high quality print with Super EA-Eco toner
  - -Smart Energy Save distributes power only to the features requested by users
- Smaller carbon footprint
  - -Reduce CO<sub>2</sub> emissions by adoption of environmentally friendly inedible woody biomass plastic for selected parts
  - -Deploy recycling system that collects and recycles used devices and consumables

- Reducing wastage
  - -Zero waste & contamination free setup with Staple-free Staple -Reduce unnecessary paper consumption by using functions like paperless fax, multi-up printing, scan workflow and authentication process to restrict wasteful printing



Hospitality

(Food and Service) Industry

Hospitals

- Inclusive society -Switch swiftly between multiple languages\* on the UI panel for a diverse workforce in your office
- \* Japanese, English, Chinese (Simplified/Traditional), Korean, Thai, Vietnamese, and Indonesian.

# Safeguard important information

Information is an important asset which should be protected at all cost

## Protect from unauthorised user

Multiple options of setting user authorisation allow administrator to select a right combination as per given environment.

- Local Authentication
- Authentication by Remote Server
- IC Card Authentication\*
- User-specific feature access
- Private Charge Print
- \* Optional.

## Additional layer of unwanted access can be created for specific users. (e.g. guests).

- Secondary Ethernet Kit\*
- \* Optional.

## Protects Data

## Protects against any malicious intent of hacking, tampering with device / system settings.

- Encryption of stored data
- Uses TPM\* 2.0 chip for encryption key management
- Deletes settings and document information all at once
- \* Trusted Platform Module

## Protects the information by means of strong encryption while transferring it between devices, servers etc.

- Encryption of communication paths by SSL/TLS or IPsec
- Encryption when transferring via SMBv3 and SFTP
- Scan file encryption/signature
- Email encryption and signature by S/MIME
- TLS version limit
- Elliptic curve cryptography
- WPA3

## **Reliable support system**

#### Easy solutions to resolve problems

From supplies replacement to unexpected device failures, most problems can be resolved without waiting for the service representatives or sales representatives.

#### 1. Resolve problem using the "Help" function on the device

- Self Help information is available on the control panel
- Self Help information can be accessed via the mobile device by scanning the QR code displayed on the control panel

# Image: Second second

#### 2. "Remote Assistance" with the help of operators

Connects directly to the Support Centre
An operator will remotely access the multifunction device to resolve the problem by guiding through the steps on the shared control panel

## Protect from unauthorised access

# Protects device settings at multiple levels by clearly demarking change restrictions for different target audience - End users, IT administrators and Service Engineers.

- Service representative operation restriction
- Account lock to prevent unauthorised access
- Information for changing the default password
- Warnings displayed when using global IP address

#### Prevents unauthorised program from installing without notice. Robust IT audits are supported with device data logs for easy tracking.

- Software signature verification
- Remote update restrictions
- IP address filtering
- Tampering detection at startup and automatic restoration when tampering is detected
- Prevention of tampering during operation
- Audit log
- Audit log system transfer

## Prevents operation errors

## Prevents information leakage due to inadvertent mistakes by administrators and users.

- Scan documents to be delivered to fixed destination
- Re-enter fax recipient
- Annotations
- Hidden text printing\*
- Digital code embedding and tracking function\*

\* Optional.



## Keeping a close eye on your multifunction device on a daily basis

Monitoring the multifunction device status to minimise operation down time.

- Check billing meter
- Automatically delivers consumables when cartridges level is low
- Detect machine errors for early invention to rectify the problem Note: You need to apply for using the EP service. (free of charge).

## Apeos 5570 / 4570 **Functions & Specifications**

## **Basic Specifications / Copy Function**

Item		5570 4570	
Туре		Console	
Memory capacity		4 GB (Max: 4 GB)	
Storage Devi	ce Capacity*1		
Scan Resolut	tion	600 x 600 dpi	
Printing Reso	olution	600 x 600 dpi (Text / Text-Photo / Photo / Map)	
Warm-up Time		[Embedded Plug-ins / Custom Services] <sup>+2</sup> When enabled: 30 seconds or less (23 degrees Celsius room temperature) When disabled: 24 seconds or less (23 degrees Celsius room temperature)	
Recovery Tin (Recovery Time f	ne irom Sleep mode)	11 seconds or less (23 degrees Celsius room temperature)	
Original Size		Maximum of A3, 11 x 17", 297 x 432 mm for both Sheet and Book	
	Max	SRA3 (320 x 450 mm), 12 x 18" (305 x 457 mm), A3 [12 x 19" (305 x 483 mm), 320 x 483 mm when using Bypass Tray]	
Paper Size	Min	A5, Postcard (100 x 148 mm) [89 x 98 mm when using Bypass Tray]	
	Image loss width <sup>*3</sup>	Lead edge 4.0 mm, Trail edge 2.0 mm, Right / Left edge 2.0 mm	
Paper	Paper Tray	52 to 300 gsm	
Weight*4	Bypass Tray	52 to 300 gsm	
First Copy O	utput Time	3.6 sec. (A4 LEF)	
	A4 LEF	55 ppm 45 ppm	
	JIS B5 LEF	55 ppm 45 ppm	
Continuous Copy Speed*5	A4 / JIS B5	40 ppm 32 ppm	
copy speed	JIS B4	32 ppm 26 ppm	
	A3	27 ppm 22 ppm	
	Standard	4 Tray configuration: 520 sheets x 4-tray + Bypass Tray 90 sheets Tandem Tray Configuration: 520 sheets x 2-tray + 840 sheets + 1230 sheets + Bypass Tray 90 sheets	
Paper Tray Capacity*6	Optional	High Capacity Feeder B1: 2000 sheets High Capacity Feeder B2: 2940 sheets	
Capacity	Max	2 Tray Model: 6140 sheets (Standard + Tandem Tray Module + High Capacity Feeder B2) Tandem Tray Model: 6140 sheets (Standard + High Capacity Feeder B2)	
Output Tray Capacity*7		Upper Center: 250 sheets (A4 LEF), Lower Center: 250 sheets (A4 LEF)	
Power Supply		AC220-240 V +/- 10 %, 10 A, 50/60 Hz common	
Maximum Power Consumption		2.2 kW (AC220 V +/- 10%), 2.4 kW (AC240 V +/- 10%) Sleep mode: 0.5 W (AC230 V), Ready mode: 82 W (AC230 V)	
Dimensions		W 620 x D 720 x H 1119 mm - 4 Tray configuration W 620 x D 720 x H 1119 mm - Tandem Tray configuration	
Weight*8		118 kg - 4 Tray configuration 125 kg - Tandem Tray configuration	
*1: The Storage Device Capacity is not totally available for customers.			

\*1: The Storage Device Capacity is not totally available for customers.
\*2: Embedded Plug-ins / Custom Services are enabled as factory default. You can change the settings if needed.
\*3: Up to A3 size.
\*4: It is recommended to use our recommended paper. Correct print output may not be possible depending on the requirement.
\*5: The speed may be reduced due to the image quality adjustment.
\*6: 80 gsm paper.
\*7: 70 gsm paper.
\*8: Excluding Toner Cartridge.

#### **Print Function**

Item		Description	
Туре		Built-in type	
Continuous	Print Speed <sup>*1</sup>	Same as the Basic Specifications / Copy Function	
Printing	Standard	[PCL Driver] Standard: 1200 x 2400 dpi, High Quality: 1200 x 2400 dpi, High Resolution: 1200 x 1200 dpi	
Resolution	Optional	[Adobe® PostScript® 3™ Driver] High Speed (Standard): 600 x 600 dpi, High Quality: 1200 x 2400 dpi, High Resolution: 1200 x 1200 dpi	
Page	Standard	PCL5 / PCL6	
Description Language	Optional	Adobe® PostScript® 3™	
Supported	Standard	[PCL Driver] Windows 10 (32 bit / 64 bit), Windows 8.1 (32 bit / 64 bit), Windows Server 2019 (64 bit), Windows Server 2016 (64 bit), Windows Server 2012 R2 (64 bit), Windows Server 2012 (64 bit) [Mac OS X Driver]	
Operating		macOS 11 / 10.15 / 10.14 / 10.13	
System*2	Optional	[Adobe® PostScript® 3 <sup>™</sup> Driver] Windows 10 (32 bit / 64 bit), Windows 8.1 (32 bit / 64 bit), Windows Server 2019 (64 bit), Windows Server 2016 (64 bit), Windows Server 2012 R2 (64 bit), Windows Server 2012 (64 bit) macOS 11 / 10.15 / 10.14 / 10.13	
Interface	Standard	Ethernet 1000BASE-T / 100BASE-TX / 10BASE-T, USB3.0	
Interface	Optional	Wireless LAN (IEEE 802.11a / b / g / n / ac)	

\*1: The speed may be reduced due to the image quality adjustment. The printing speed may be

reduced depending on the document. \*2: Please refer to our official website for the latest supported OS.

## Scan Function (Optional)

Item		Description	
Туре		Colour Scanner	
Scan Resolution		600 x 600 dpi, 400 x 400 dpi, 300 x 300 dpi, 200 x 200 dpi	
Scan Speed		Same as the Scan Speed for the Duplex Automatic Document Feeder	
Interface	Standard	Ethernet 1000BASE-T / 100BASE-TX / 10BASE-T	
Interface	Optional	Wireless LAN (IEEE 802.11a / b / g / n / ac)	

Note: Installed for Model-CPS as standard

## Fax Function (Optional)

Item	Description	
Original Size	Max: A3, 11 x 17", Long document (Longest 600 mm)	
Recording Paper Size	Max: A3, 11 x 17"; Min: A5	
Transmission Time	2 seconds and more but fewer than 3 seconds <sup>*1</sup>	
Transmission Mode	ITU-T G3	
Applicable Lines	Telephone subscriber line, PBX, Fax communication (PSTN), Maximum 3 ports*2 (G3-3 ports)	
*1. When A daize decument with approximately 700 sharestors is transmitted in standard		

\*1: When A4 size document with approximately 700 characters is transmitted in standard image-quality (8 x 3.85 lines/mm) and in high-speed mode (28.8 kbps or faster, JBIG). Only indicates the time for transmitting the image information and does not include the communication control time. The total communication time will vary depending on the contents of the document, the type of machine receiving the fax, and line condition.
\*2: No. of FAX lines is up to 3 ports. Port refers to number of channels for FAX.

## Duplex Automatic Document Feeder B2-PC

Item		5570	4570
Original Size / Paper Weight			: 17"; Min: A6*1 n (In Duplex: 50 to 128 gsm) *2
Capacity*3		130 sheets	
C	Copy (A4 LEF, Simplex)	55 ppm	45 ppm
Scan Speed <sup>*4</sup>	Scan	B/W: 80 ppm 160 ppm, Col	, Colour: 80 ppm (1 pass, 2 sided scanning: B/W our 160 ppm) cument (A4 LEF), 200 dpi, to Folder]
*1: The minimum custom size is 49 x 85 mm.			

stom sizes from 49 x 85 mm to 55 x 91 mm are available from 38 to 209 gsm. \*2: Custom sizes normal \*3: 70 gsm paper. \*4: The scanning speed varies depending on the documents.

## High Capacity Feeder B1 / B2 (Optional)

Item	High Capacity Feeder B1	High Capacity Feeder B2
Paper Size	A4 LEF, Letter LEF, JIS B5 LEF	
Paper Weight	55 to 216 gsm	
Feeding Capacity / Number of Tray*	2000 sheets x 1-tray	2940 sheets x 1-tray
Dimensions	W 389 x D 610 x H 377 mm	W 476 x D 618 x H 433 mm
Weight	29 kg	31 kg
* 00		

\*: 80 gsm paper.

## Finisher-A2 (Optional)

Item		Description	
Туре		Sort (Offset available <sup>*1</sup> ) / Stack (Offset available <sup>*1</sup> )	
Paper Size		Max: A3, 11 x 17"; Min: A5, Postcard (100 x 148 mm)	
Paper Weigh	t*2	52 to 256 gsm	
Capacity*3 Finishing Iray		[Without Stapling] A4 LEF: 500 sheets, JIS B4: 250 sheets, A3 or larger: 200 sheets, Mixed Size Stacking <sup>-4</sup> : 250 sheets [With Stapling] 30 sets, or A4 LEF: 500 sheets, JIS B4: 250 sheets, A3 or larger: 200 sheets, Mixed Size Stacking <sup>-4</sup> : 250 sheets	
	Capacity	A4: 50 sheets (90 gsm or less), JIS B4 or larger: 30 sheets (90 gsm or less)	
Ctapla	Paper Size <sup>∗₅</sup>	Max: A3, 11 x 17"; Min: JIS B5 LEF	
Staple	Paper Weight	52 to 256 gsm	
	Position	Single stapling, Dual stapling	
Dimensions / Weight		W 478 x D 461 x H 238 mm, 11 kg	
*1: [No Offset] is selected by		factory default. The settings can be changed according to the	

\*1: [No Offset] is selected by factory default. The settings can be changed according to the customer's use situation.
\*2: Documents may not be printed correctly depending on usage conditions. (52 to 55 gsm)
\*3: 70 gsm paper.
\*4: When larger size sheets are stacked on top of smaller size sheets: 250 sheets (when large size sheets are smaller than A3) / 200 sheets. (when large size sheets are A3 or larger)The same applies to when staple-free and stapled bindings are mixed or different stapling positions are mixed.
\*5: Available staple positions vary depending on the paper size.

#### Notes

1) If the storage media (such as hard disk drives) of the base unit fail, loss of received data, accumulated data, registered setting data, etc. may occur. In no event shall "the company" be liable for any damages whatsoever ansing from loss of data.
 2) Functional spare parts will be available for at least 7 years after the product is no longer manufactured.

7

## Finisher-C4 / C5 with Booklet Maker (Optional)

ltem		Finisher-C4 / C5 with Booklet Maker	
	Output Tray	Sort (Offset available) / Stack (Offset available)	
Туре	Finishing Tray	Sort (Offset available) / Stack (Offset available)	
	Booklet Tray	Sort / Stack	
Domor Cino	Output Tray	Max: 12 x 19" (305 x 483 mm), A3; Min: A6, Postcard (100 x 148 mm	
Paper Size	<b>Finishing Tray</b>	Max: 12 x 19" (305 x 483 mm), A3; Min: A5 LEF	
Paper	Output Tray	52 to 300 gsm*1	
Weight	<b>Finishing Tray</b>	52 to 300 gsm <sup>*1</sup>	
	Output Tray	500 sheets (A4)	
Paper Capacity*2	Finishing Tray	[Without Stapling] A4: 1500 sheets, JIS B4 or larger: 1500 sheets, A5 LEF: 1000 sheets, Mixed Size Stacking*3: 300 sheets [With Stapling] A4: 200 sets or 1500 sheets JIS B4 or larger: 100 sets or 1500 sheets A5 LEF: 100 sets or 1000 sheets Mixed Size Stacking*3: 70 sets or 200 sheets	
	Booklet Tray	20 sets*4	
	Capacity	Staple: 50 sheets (90 gsm or less)*5 , Staple-free Staple*6*7: 10 sheets (80 gsm or less)	
Staple	Paper Size*8	Max: A3, 11 x 17"; Min: A5 LEF	
Staple	Paper Weight	Staple: 52 to 300 gsm, Staple-free Staple $^{+6+7}$ : 64 to 105 gsm	
	Position	Single stapling, Dual stapling	
<b>D</b> 1+0	Number of Holes	2-hole / 4-hole punch or 2-hole / 3-hole punch (US Specifications	
Punch*9	Paper Size*10	Max: A3, 11 x 17"; Min: A5 LEF	
	Paper Weight	52 to 220 gsm	
	Capacity*11	Saddle Staple: 20 sheets (90 gsm or less) Single Fold: 5 sheets (90 gsm or less)	
Booklet Finishing	Paper Size	Max: SRA3 (320 x 450 mm), 12 x 18" (305 x 457 mm), A3; Min: JIS B5	
	Paper Weight	Saddle Staple: 60 to 300 gsm Single Fold: 60 to 300 gsm	
Dimensions*12		W 649 x D 692 x H 1054 mm When Folder Unit CD3 is installed: W 888 x D 692 x H 1054 mm	
Weight		Finisher-C4 with Booklet Maker (w/o Punch): 54 kg Finisher-C4 with Booklet Maker (w Punch): 57 kg Finisher-C5 with Booklet Maker (w Punch): 61 kg Folder Unit CD3: + 52 kg	

cannot add staple-free stapling function. Note: Both stapled stapling and staple-free stapling are available with Finisher-C5 and Finisher-C5

with Booklet Maker.

Note: Transport Unit is required. \*1 : 52 to 55 gsm output paper may not be aligned properly depending on the paper type. \*2 : 70 gsm paper. \*3 : When larger size sheets are stacked on top of smaller size sheets.

\*3 : When larger size sheets are stacked on top of smaller size sheets.
\*4 : When the output paper size is the same.
\*5 : Up to 65 sheets can be stapled when the Finisher-C Staple Unit 65 Sheets is installed. However, depending on the paper type, incorrect stapling such as uneven edge alignment of sets may occur.
\*6 : Staple-free stapling is available with Finisher-CS with Booklet Maker.
\*7 : Staple-free stapling does not have binding force equal to stapled stapling. Bound part may be easily separated depending on the paper, temperature, humidity, and how the page is turned over.
\*8 : Available staple positions vary depending on the paper size.
\*9 : Punching function cannot be added. Select a finisher with the hole punching function.
\*10: Available number of punch holes varies depending on the paper size.
\*11: The maximum number of sheets varies depending on the paper weight. Booklet may not be tightly closed depending on the size or type of the paper.
\*12: Inner connector within the body is excluded.

#### Folder Unit CD3 (Optional)

Item		Description
Z Fold Half	Paper Size	A3, 11 x 17", JIS B4
Sheet	Paper Weight	60 to 90 gsm
	Paper Size	A4, Letter
Tri-fold	Paper Weight	60 to 90 gsm
m-ioid	Paper Capacity*1	40 sheets
Power Supply <sup>*2</sup> / Maximum Power Consumption		AC220-240 V +/- 10 %, 0.6 A, 50/60 Hz common, 144 W
Dimensions		W 232 x D 588 x H 991 mm
Weight		52 kg
Note: Optional of Finisher-C4 / Finisher-C5 / Finisher-C4 with Booklet Maker / Finisher-C5 with Booklet Maker.		

\*2: Power supply separate from the main unit is required.

## Finisher-B5 (Optional)

Item		Finisher-B5		
Туре		Sort (Offset available*1*2) / Stack (Offset available*1*2)		
Paper Size*3		Max: A3, 11 x 17"; Min: A5		
Paper Weigh	t*4	52 to 300 gsm		
Paper Capacity*5		[Without Stapling] A4: 2000 sheets, JIS B4 or larger: 1000 sheets, Mixed Size Stacking <sup>+6</sup> : 300 sheets [With Stapling] A4: 100 sets or 1000 sheets <sup>+7</sup> , JIS B4 or larger: 75 sets or 750 sheets [With Booklet Finishing <sup>+8</sup> ] 50 sets or 600 sheets [With Booklet 550 sheets]		
	Capacity	50 sheets (90 gsm or less)	Staple: 50 sheets (90 gsm or less), Staple-free Staple <sup>+9 *10</sup> : 10 sheets (80 gsm or less)	
o	Paper Size*11	Max: A3, 11 x 17"; Min: A5 LEF		
Staple	Paper Weight	52 to 256 gsm	Staple: 52 to 256 gsm, Staple-free Staple <sup>*9*10</sup> : 64 to 105 gsm	
	Position	Single stapling, Dual stapling		
D 1+12	Number of Holes	2-hole / 4-hole punch or 2-hole / 3-hole punch (US Specifications)		
Punch <sup>*12</sup>	Paper Size*13	Max: A3, 11 x 17"; Min: A5 LEF		
	Paper Weight	52 to 220 gsm		
B 11 1	Capacity	Saddle Staple: 15 sheets; Single Fold: 5 sheets		
Booklet Finishing*8	Paper Size	Max: A3, 11 x 17"; Min: A4, Letter		
- maining	Paper Weight	Saddle Staple: 64 to 80 gsm*14, Single Fold: 64 to 105 gsm		
Dimensions*15		W 592 x D 653 x H 1041 mm, With Booklet Maker Unit: W 592 x D 673 x H 1076 mm		
Weight		26 kg Punch Kit: + 2 kg, Booklet Maker Unit: + 10 kg		
		nd staple-free stapling are availab	le with Finisher-B5.	

Booking under staping and staping are available with Finisher-B5.
\*1 : The offset feature is set to disable dy factory default. The setting can be changed as necessary.
\*2 : Outputs whose weight is 257 gsm and more or width is less than 210 mm are delivered without offset stacking.
\*3 : Paper in the sizes larger than A3 or 11 x 17" or smaller than A5 are delivered without offset stacking.
\*5 : 70 gsm paper.
\*6 : When larger size sheets are stacked on top of smaller size sheets.
\*7 : 75 sets or 750 sheets with dual staping.
\*8 : The Booklet Finishing function requires the optional Booklet Maker Unit for Finisher-B. Make a crease allows you to fold easily. After a job with the Booklet Finishing function specified has been output, the next job may not be ellivered until the sheets are removed from the output tray. Also, if alarger size shaets are stacked on top of smaller size sheets are removed from the output tray. Also, if alarger size shaets are stacked on top of smaller size sheets are removed from the output tray. Also, if alarger size sheets are stacked on top of smaller size sheets are removed from the output tray.
\*9 : Staple-free stapling is available with Finisher-B5.
\*10: Staple-free stapling does not have binding force equal to stapled stapling. Bound part may be easily separated depending on the paper, temperature, humidity, and how the page is turned over.
\*11: Available staple positions vary depending on the paper size.
\*12: The Punch function requires the optional 2/4 Hole Punch Kit for Finisher-B or US 2/3 Hole Punch Kit for Finisher-B.
\*13: Available number of punch holes varies depending on the paper size.
\*14: Covers can be up to 220 gsm (Extra Heavyweight).
\*15: Inner connector within the body is excluded.

## fujifilm.com/fbau



#### FUJIFILM Business Innovation Australia Pty Ltd

8 Khartoum Road MACQUARIE PARK NSW 2113 Australia Tel. +61 2 9856 5000

The available model varies depending on the country/region. Please ask the sales representatives for details.

The product specifications, appearance and other details in this brochure are subject to change without notice for improvements.

Reproduction Prohibitions Please note that reproduction of the following is prohibited by law : •Domestic and foreign currencies, government-issued securities, and national bonds and local bond certificates. •Unused postage stamps, post cards, etc. •Certificate stamps stipulated by law. •Reproducing works forming the subject matter of copyright (literary works, musical works, paintings, engravings, maps, cinematographic works, drawings, photographic works, etc.) is not permitted unless the reproduction is for the purpose of personal use, family use or other similar uses within a limited circle.

personal use, family use or other similar uses within a limited circle. **Trademarks** •FUJIFILM and FUJIFILM logo are registered trademarks or trademarks of FUJIFILM Corporation. Apeos, Smart WelcomEyes, DocuWorks, Working Folder, Cloud Service Hub, Cloud On-Demand Print are registered trademarks or trademarks of FUJIFILM Business Innovation Corp. Adobe, Adobe logo, PostScript and PostScript logo are either registered trademarks or trademarks of Adobe in the United States and/or other countries. •Apple, Mac, macOS, OS X and AirPrint are trademarks of Apple Inc. registered in the U.S. and other countries. •Mopria, the Mopria Logo, and the Mopria Alliance word mark and logo are registered and/or unregistered trademarks and service marks of Mopria Alliance, Inc. In the United States and other countries. •All product names and company names mentioned in this brochure are trademarks or registered trademarks of their respective companies.



A Before using the product, read the Instruction Manual carefully for proper use. Use the product with the power source and voltage specified. Be sure to establish ground connection. Otherwise, electronic shock may result in the case of a failure or the triangle of the sure of t short circuit.